
# ELLISSE PENDANT TRIPLE

Federico Palazzari

Realised in various versions through an innovative technology developed by Nemo for coupling extrusions, Ellisse guarantees diffused direct and indirect lighting with the LED housed within the structure while remaining unobtrusive. The design is linear and contemporary, while an elegant black marble base becomes a pedestal for the floor version.



## 2700K

## LAMPING

Source Total power Emission Switching Tension Color temperature Luminous flux Typ CRI IP class Dimensions Materials Notes

### Codes

ELP LW2 57 ELP LN2 57 ELP LL2 57 ELP LO2 57 ELP LGW 57

PACKAGE

Package 01

## Certificazioni

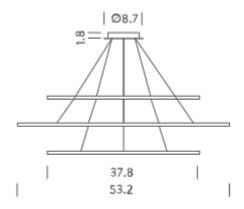


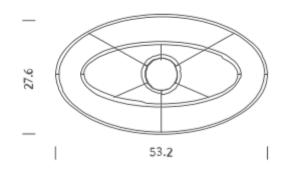
Linear LED 70W diffused uplight (minor), diffused downlight (major/minor) dimmable 120V 2700K 1050+1630+1050lm 85 20 53.2' x 27.6' x 8' Aluminum + PC adjustable cable length 8.2' max, 3500K and 4000K available on request, integral driver dual capability TRIAC-ELV and 0-10V, extra cable on request

### Structure

white black polished aluminium gold painted gold polished anodized

Dimension: 31.5 x 59.1 x 5.9 inches / Gross weight: 16.5 lbs





## 3000K

## LAMPING

Source Total power Emission Switching Tension Color temperature Luminous flux Typ CRI IP class Dimensions Materials Notes

### Codes

ELP LWW 57 ELP LNW 57 ELP LLW 57 ELP LOW 57

## PACKAGE

Package 01

## Certificazioni



Linear LED 70W diffused uplight (minor), diffused downlight (major/minor) dimmable 120V 3000K 1050+1630+1050lm 85 20 53.2' x 27.6' x 8' Aluminum + PC adjustable cable length 8.2' max, 3500K and 4000K available on request, integral driver dual capability TRIAC-ELV and 0-10V, extra cable on request

### Structure

white black polished aluminium gold painted

Dimension: 31.5 x 59.1 x 5.9 inches / Gross weight: 16.5 lbs

