CROWN WALL

Jehs + Laub

A contemporary design icon reminiscent of ancient chandeliers:

Crown, inspired by the shape of snowflakes, is characterised by a versatile design with a strong visual appeal, enhanced by a modular structure that allows countless possible combinations of colours and sizes.



CROWN 2

LAMPING

SourceG9Total power2x60WEmissiondiffused

Switching dimmable, according to bulb

Tension 120V IP class 20

 $\begin{array}{ll} \mbox{Dimensions} & 10.2" \times 7.1" \times 6.3" \\ \mbox{Materials} & \mbox{aluminum + glass} \end{array}$

Notes satin glass diffuser included, kit G9 LED NEMO available

in the accessory section, bulb H max: 2.4', white RAL

9003, black RAL 9005, square cover plate included, bulbs

included

Net lamp weight 3,1 lbs

Codes Structure

CRO HLW 31 polished aluminium

CRO HWW 31 white CRO HNW 31 black

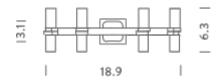
CRO HGW 31 gold painted
CRO HOW 31 gold plated
CRO HPW 31 black plated

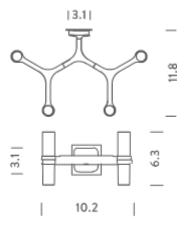
PACKAGE

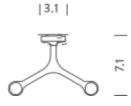
Package 01 Dimension: 15"x21"x 6.3" inches / Gross weight: 4 lbs

Certificazioni









CROWN 4

LAMPING

Source G9
Total power 4x60W
Emission diffused

Switching dimmable, according to bulb

Tension 120V IP class 20

Dimensions 18.9" x 11.8" x 6.3"

Materials aluminum + glass

Notes satin glass diffuser included, kit G9 LED NEMO available

in the accessory section, bulb H max: 2.4', white RAL

9003, black RAL 9005, square cover plate included, bulbs

included

Net lamp weight 3,1 lbs

Codes Structure

CRO HLW 32 polished aluminium

CRO HWW 32 white CRO HNW 32 black

CRO HGW 32 gold painted
CRO HOW 32 gold plated
CRO HPW 32 black plated

PACKAGE

Package 01 Dimension: 15"x 21"x 6.3" inches / Gross weight: 4 lbs

Certificazioni



